Efficient TCTL Model Checking Algorithm for Timed Actors

Ehsan Khamespanah

University of Tehran, Tehran, Iran Reykjavik University, Reykjavik, Iceland

e.khamespanah@ut.ac.ir

Ramtin Khosravi

University of Tehran, Tehran, Iran r.khosravi@ut.ac.ir

M.Sirjani

Reykjavik University, Reykjavik, Iceland marjan@ru.is

Abstract

Non-Polynomial time complexity of model checking algorithms for TCTL properties in dense time is one of the obstacles against using model checking for timed systems. Alternatively, polynomial time algorithms are suggested for model checking discrete time models presented as Duration Time Graphs (DTG) versus a subset of TCTL formula (TCTL $_{\leq,\geq}$). While TCTL $_{\leq,\geq}$ can be model checked in polynomial time, the problem of model checking for exact time condition (TCTL₌) is an NP-Hard problem unless certain conditions hold. In this work we tackle model checking of timed actors using DTG. At the first step, we propose a reduction technique by folding all the instantaneous transitions, resulting folded timed transition system (FTS). At the second step, we show how the FTS of timed actors with discrete time can be mapped to a DTG. Then, we show when the necessary conditions hold for the FTS of timed actors and hence there is an $O(|S|^2 \cdot$ Φ) algorithm for model checking of complete TCTL properties (including $TCTL_{\leq,\geq}$ and $TCTL_{=}$) which have small constant time quantifiers. We use a set of case studies to illustrate the impact of using this technique in different application domains.

Categories and Subject Descriptors D.2.4 [SOFT-WARE ENGINEERING]: Software/Program Verification - Assertion checkers, Formal methods, Model checking.

Keywords Actor Model; Timed Rebeca; Model Checking; TCTL; Discrete Time Transition System; Duration Transition Graph

Permission to make digital or hard copies of all or part of this work for personal or classroom use is granted without fee provided that copies are not made or distributed for profit or commercial advantage and that copies bear this notice and the full citation on the first page. Copyrights for components of this work owned by others than ACM must be honored. Abstracting with credit is permitted. To copy otherwise, or republish, to post on servers or to redistribute to lists, requires prior specific permission and/or a fee. Request permissions from permissions@acm.org.

AGERE '14, October 20, 2014, Portland, OR, USA.. Copyright © 2014 ACM 978-1-4503-2189-1/14/10... \$15.00. http://dx.doi.org/10.1145/2687357.2687366

1. Introduction

Using timed actors¹ for modeling and analysis of realtime systems with asynchronous message passing is one of the well-known approaches. Although there are some works on verification of timed actors [8, 11], the lack of efficient model checking algorithm has limited the use of model checking for verification of timed actors.

Most of the works on model checking of real-time systems are done for Alur and Dill's Timed Automata [3]. As a result, there exists a deep theoretical knowledge and large number of practical experiences for the systems which can be specified by timed automata. Based on established theoretical works the model checking algorithms of timed automata are at least in PSPACE-hard class for TCTL properties [2]. Timed model checkers like UPPAAL only support a subset of TCTL that can be model checked efficiently [5].

On the contrary, wider range of TCTL properties can be efficiently analyzed for simpler families of timed models. One simplification is done in [7,9] by assuming that each transition takes exactly one time unit. Later, a small extension is added to this work by allowing existence of instantaneous transition (zero time transitions) in [13]. Finally Timed Transition Graph (TTG) [6] and Duration Transition Graph (DTG) [14] extended the former works by associating discrete time duration to the transitions. Although TTG and DTG are less expressive than timed automata, there are efficient model checking algorithms for them. DTG is expressive enough to being used as the semantics of discrete timed actors, as we used here.

In this work we use the algorithm of [14] for model checking of timed actors. To this aim, in Section 5, we show that the semantics of discrete timed actors, shown as Timed Transition Systems (TTS), can be captured as a DTG and hence the algorithm of [14] can be used for model checking of it. Although the proposed model

 $^{^{1}\,\}mathrm{We}$ use "timed actor" and "discrete timed actor" in this paper interchangeably.

checking algorithm efficiently works for TCTL_{≤,≥} properties, model checking against TCTL₌ properties remains NP-complete. We propose a new approach based on [16] for model checking of TCTL₌ properties for Timed Rebeca models. Timed Rebeca is an extension of Rebeca [19, 20] with time features for modeling and verification of time-critical systems. Rebeca is an actor-based language for modeling concurrent and reactive systems with asynchronous message passing. An introduction to Timed Rebeca and its formal semantics is presented in Section 2 and TCTL model checking of DTGs is presented in Section 3. The results of applying the approach of this work is depicted in Section 6 to illustrate the impact of the approach in verification of timed actors.

The current work will add an efficient tool for model checking TCTL properties of Timed Rebeca models to the existing rich toolset of Rebeca. A short overview of the previous approaches are presented in the following as related works.

Related Work. A tool is developed for model checking Timed Rebeca by transforming Timed Rebeca models to timed automata. The resulted timed automata are model checked against TCTL properties using UPPAAL toolset. Timed automata are used as backend timed model of different high-level modeling languages and UPPAAL is used as a successful back-end model checker. But in case of Timed Rebeca, because of the inefficiency of modeling asynchronous communication among actors by synchronized communication of timed automata, model checking results in state space explosion even for middle-sized case studies [12].

In another work, Floating Time Transition System (FTTS) is defined as an event-based semantics for Timed Rebeca models in [12]. Focusing on the analysis of Timed Rebeca based on the key features of actors, being event-driven and isolated, results in a significant amount of state space reduction in FTTS. However, FTTS cannot be used for model checking state-based TCTL formulas. States in FTTS contain the local times of each rebec, in addition to values of their state variables and the bag of their received messages. The local times of rebecs in a state can be different from each other, and there is no unique value for time in each state. This is only admissible where we are not interested in the state of all the rebecs at a specific point of time, e.g. checking for deadlock freedom and deadline misses, or any other event-based property.

Another tool is developed for mapping Timed Rebeca to Real-Time Maude. This enables a formal model-based methodology which combines the convenience of intuitive modeling in Timed Rebeca with formal verification in Real-Time Maude. Real-Time Maude is supported by a high-performance toolset providing a

spectrum of analysis methods, including simulation through timed rewriting, reachability analysis, and (untimed) linear temporal logic (LTL) model checking as well as timed CTL model checking. As described in [17], a reduction technique is applied to the generated Real-Time Maude models to avoid state space explosion. Mainly, a number of statements (which are related to the instantaneous statements of Timed Rebeca except sending message) are "group together" and execute them in one "atomic" rewrite step. This approach significantly improves the performance of the model checking in comparison with the "standard" approaches (i.e. each action is performed by a rewrite step). While Real-time Maude provides us with a wide range of analysis tools, our current work only covers the TCTL model checking. The experimental results show that our new tool outperform Real-Time Maude in TCTL model checking. In the reduction technique of our current work, we group together instantaneous statements including sending messages. This results in more reduction on the size of state spaces.

There are also analysis tools for Timed Rebeca models using simulation techniques. In [15], the simulation engine of Erlang is used to generate a number of traces and verify them. Using this approach, state space explosion is avoided; however, it does not guarantee the correctness of model.

Contributions. In a nutshell, the contributions of this paper can be summarized to proposing a technique for efficient TCTL model checking of timed actors by:

- Proposing Folded Timed transition System by applying a reduction technique on Timed transition System used as the semantics of timed actors
- Proving that the Folded Timed Transition System is a DTG which is used for model checking against TCTL_{≤,≥} properties
- Using a modified version of pseudo-polynomial time algorithm of finding the Exact Path Length in weighted graphs for model checking against TCTL= properties

2. Timed Rebeca

Timed Rebeca is an extension of Rebeca [20] with time features for modeling and verification of time-critical systems. We illustrate Timed Rebeca language constructs using a simplified version of ticket service example in Figure 1.

A Timed Rebeca model consists of a number of *reactive classes*, each describing the type of a certain number of *actors* (called *rebecs* in Timed Rebeca. In this paper we use rebec and actor interchangeably). In the

```
1 reactiveclass TicketService {
                                       17
                                            knownrebecs {
                                                                                     self.try();
    knownrebecs {Agent a;}
                                       18
                                             TicketService ts;
                                                                              33
                                                                                   }
2
                                       19
3
    statevars {
                                              Customer c;
                                                                              34
                                                                                   msgsrv try() {
                                            }
                                       20
                                                                              35
 4
      int issueDelay, nextId;
                                                                                     a.requestTicket();
 5
                                       21
                                            msgsrv requestTicket() {
                                                                              36
    TicketService(int myDelay) {
                                       22
                                              ts.requestTicket()
                                                                              37
                                                                                   msgsrv ticketIssued(byte id)
 6
                                       23
 7
      issueDelay = myDelay;
                                                 deadline(5);
8
      nextId = 0;
                                       24
                                                                              38
                                                                                     self.try() after(30);
                                            }
9
                                       25
                                            msgsrv ticketIssued(byte id)
                                                                              39
                                                                                   }
    }
10
    msgsrv requestTicket() {
                                                                              40 }
11
      delay(issueDelay);
                                       26
                                              c.ticketIssued(id);
                                                                              41 main {
12
      a.ticketIssued(nextId);
                                       27
                                            }
                                                                              42
                                                                                   Agent a(ts, c):();
13
      nextId = nextId + 1;
                                       28 }
                                                                              43
                                                                                   TicketService ts(a):(3);
14
    }
                                       29 reactiveclass Customer {
                                                                              44
                                                                                   Customer c(a):();
15 }
                                       30
                                            knownrebecs {Agent a;}
                                                                              45 }
16 reactiveclass Agent {
                                       31
                                            Customer() {
```

Figure 1. The Timed Rebeca model of ticket service system.

ticket service model, we have three reactive classes TicketService, Agent, and Customer. Each reactive class declares a set of state variables. The local state of each actor is defined by the content of its message bag and values of its state variables. Following the actor model, the communication in the model takes place by asynchronous messages passing among actors. Each actor has a set of known rebecs to which it can send messages to. For example, an actor of type TicketService knows an actor of type Agent (line 2), to which it can send messages (line 12). Reactive classes declare the messages to which they can respond. The way an actor responds to a message is specified in a message server. An actor can change its state variables through assignment statements (e.g., line 13), make decisions through conditional statements (not appearing in our example), and communicate with other actors by sending messages (e.g., line 12). The periodic behavior is modeled by actors sending messages to themselves (e.g., line 38). Since the communication is asynchronous, each actor has a message bag from which it takes the next incoming message. The ordering of message in a message bag is based on the arrival times of messages. An actor takes the first message from its message bag, executes the corresponding message server in an isolated environment, and then takes the next message (or waits for the next message to arrive) and so on. The message server may have nondeterministic assignment statement which is used to model nondeterminism in the behavior of a message server.

Finally, the main block is used to instantiate the actors of the system. In the ticket service model, three actors are created receiving their known rebecs and the arguments to their constructor upon instantiation (lines 42-44).

Timed Rebeca adds three primitives to Rebeca to address timing issues: delay, deadline and after. A delay statement models passing of time for an actor during execution of a message server (line 14). Note that all other statements are assumed to execute instantaneously. The keywords after and deadline can be used in conjunction with a method call. The term after n indicates that it takes *n* units of time for the message to be delivered to its receiver. For example, the periodic task of requesting a new ticket is modeled in line 45 by the customer sending a try message to itself and letting the receiver (itself) to take it from its message bag only after 30 units of time. The term deadline *n* shows that if the message is not taken in *n* units of time, it will be purged from the receiver's message bag automatically. For example, lines 22-23 indicates a requestTicket message to the ticket service must be started to execute before five units from sending the message.

2.1 Semantics of Timed Rebeca In Timed Transition System

At the first step of presenting the semantics of Timed Rebeca, we formalize the definition of a number of primitive concepts in Timed Rebeca. A rebec r_i with the unique identifier i is defined as the tuple $(\mathcal{V}_i, \mathcal{M}_i, \mathcal{K}_i)$ where \mathcal{V}_i is the set of its state variables, \mathcal{M}_i is the set of its message servers, and \mathcal{K}_i is the set of its known rebecs. The set of all the values of the state variables of r_i is denoted by $Vals_i$. For a Timed Rebeca model \mathcal{M}_i , there is a universal set I which contains identifiers of all the rebecs of \mathcal{M}_i .

A (timed) message is defined as tmsg = ((sid, rid, mid), ar, dl), where rebec r_{sid} sends the message $m_{mid} \in \mathcal{M}_{rid}$ to rebec r_{rid} . This message is delivered to the rebec r_{rid} at $ar \in \mathbb{N}_0$ as its arrival time and the message should be served before $dl \in \mathbb{N}_0$ as its deadline. For the sake

of simplicity, we ignore the parameters of the messages here.

Each rebec r_i has a message bag \mathcal{B}_i which can be defined as a multiset of timed messages. \mathcal{B}_i stores the timed messages which are sent to r_i . The set of possible states of \mathcal{B}_i is denoted by $Bags_i$.

Timed transition system is generally the standard semantic framework for discrete timed systems, and we define the TTS of Timed Rebeca in this section.

Timed Transition System of the Timed Rebeca model \mathcal{M} is a tuple of $TTS = (S, s_0, Act, \rightarrow, AP, L)$ where S is the set of states, s_0 is the initial state, Act is the set of action, and \rightarrow is the transition relation. AP is the set of atomic propositions and L is a labeling function in form of $L: S \rightarrow 2^{AP}$.

States. A state $s \in S$ consists of the local states of the rebecs, together with the current time of the state. The local state of rebec r_i in state s is defined as the tuple $(V_{s,i}, B_{s,i}, pc_{s,i}, res_{s,i})$, where

- $V_{s,i} \in Vals_i$ is the values of the state variables of r_i
- $B_{s,i} \in Bags_i$ is the message bag of r_i
- $pc_{s,i} \in \{null\} \cup (\mathcal{M}_i \times \mathbb{N})$ is the program counter, tracking the execution of the current message server (null if r_i is idle in s)
- $res_{s,i} \in \mathbb{N}_0$ is the resuming time, if r_i is executing a delay in s

So, state $s \in S$ can be defined as the following where $now_s \in \mathbb{N}$ is the current time of s.

$$\left(\prod_{i\in I} (V_{s,i}, B_{s,i}, pc_{s,i}, res_{s,i}), now_s\right)$$

Initial State. s_0 is the initial state of the Timed Rebeca model \mathcal{M} where the state variables of the rebecs are set to their initial values (according to their types), the initial message is put in the bag of all rebecs having such a message server, the program counters of all rebecs are set to *null*, and the time of the state is set to zero.

Actions. There are three possible types of actions: sending a message tmsg = ((sid, rid, mid), ar, dl), executing a statement by an actor (which we consider as an internal transition τ), and progress of $n \in \mathbb{N}$ units of time. Hence, the set of actions is defined as

$$Act = \bigcup_{i \in \mathcal{I}} ((\mathcal{I} \times i \times \mathcal{M}_i) \times \mathbb{N} \times \mathbb{N}) \cup \{\tau\} \cup \mathbb{N}$$

Transition Relations. Before defining the transition relation, we introduce the notation $E_{s,i}$ which denotes the set of *enabled messages* of rebec r_i in state s which contains the messages which their arrival time is less

than or equal to now_s . The transition relation $\rightarrow \subset S \times Act \times S$ is defined such that $(s, act, t) \in \rightarrow$ if and only if one of the following conditions holds.

- 1. (Taking a message for execution) In state s, there exists r_i such that $pc_{s,i} = null$ and there exists $tmsg \in E_{s,i}$. Here, we have a transition of the form $s \xrightarrow{tmsg} t$. This transition results in extracting tmsg from the message bag of r_i , setting $pc_{t,i}$ to the first statement of the message server corresponding to tmsg, and setting tmsg to tmsg, and setting tmsg to tmsg, which is the same as tmsg. Note that tmsg remains the same as tmsg. These transitions are called tmsg-event tmsg the same as tmsg.
- 2. (Internal action) In state s, there exist r_i such that $pc_{s,i} \neq null$ and $res_{s,i} = now_s$. The statement of message server of r_i specified by $pc_{s,i}$ is executed and one of the following cases occurs based on the type of the statement. Here, we have a transition of the form $s \stackrel{\tau}{\rightarrow} t$.
 - (a) Non-delay statements: the execution of the statement may change the value of a state variable of rebec r_i or sending a message to other rebecs. Here, $pc_{t,i}$ is set to the next statement (or null if there is no more statements). All other elements of t is the same as those of s.
 - (b) Delay statement with parameter $d \in \mathbb{N}$: the execution of delay statement sets $res_{t,i}$ to $now_s + d$. All other elements of the state remain unchanged. Particularly, $pc_{t,i} = pc_{s,i}$ because the execution of delay statement is not yet complete. The value of the program counter will set to the next statement after completing the execution of delay (as will be shown in the third case).

These transitions are called *internal transitions*.

3. **(Progress of time)** If in state s none of the conditions in cases 1 and 2 hold, meaning that $\nexists r_i \cdot ((pc_{s,i} = null \land E_{s,i} \neq \emptyset) \lor (pc_{s,i} \neq null \land res_{s,i} = now_s))$, the only possible transition is via progress of time. In this case, now_t is set to $now_s + d$ where $d \in \mathbb{N}$ is the minimum value which makes one of the aforementioned conditions become true. The transition is of the form $s \xrightarrow{d} t$. For any rebec r_i , if $pc_{s,i} \neq null$ and $res_{s,i} = now_t$ (the current value of $pc_{s,i}$ points to a delay statement), $pc_{t,i}$ is set to the next statement (or to null if there are no more statements). These transitions are called time transitions. Note that when such a transition exists, there is no other outgoing transition from s and it called progress-of-time state.

Atomic Propositions. In General, atomic propositions are used to formalize temporal characteristics of states. In case of Timed Rebeca, atomic propositions intuitively express simple known facts about the value of

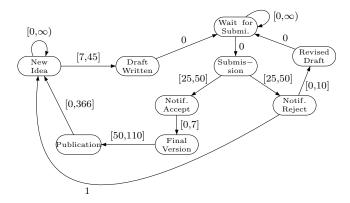


Figure 2. A DTG modeling publications by one researcher (time in days) [14].

state variables of rebecs in states of the model under consideration.

Labeling Function. Function $L: S \to 2^{AP}$ relates a set of atomic propositions to each state, shown by L(s) for a given state s. L(s) intuitively relates the atomic propositions which are satisfied in state s.

3. Timed Model Checking for Discrete Time Systems

As mentioned in Section 1, there are many timed models for modeling of discrete time systems which can be model checked efficiently (in polynomial-time). Usually, these timed models are based on Kripke Structures (KS). Using KS, the elapsing of time is handled by events. Duration transition graph (DTG) is defined as an extension of KS for handling real-time aspects of systems in a way that model checking remains efficient (polynomial-time) [14]. A duration transition graph is a transition system which assigns duration to each transition. A duration is shown by an interval between two natural numbers. Figure 2 is an example of DTG to model the academic activities of a researcher.

DEFINITION 1 (Duration Transition Graph). A duration transition graph is a tuple of DTG = $(S, s_0, \rightarrow, AP, L)$ where S is the set of states, s_0 is the initial state, and $\rightarrow \subseteq S \times \rho \times S$ is the transition relation such that ρ is a finite $(\rho = [n, m] \cdot n, m \in \mathbb{N})$ or right-open infinite $(\rho = [n, \infty) \cdot n \in \mathbb{N})$ interval. AP is the set of atomic propositions and L is a labeling function in form of $L: S \rightarrow 2^{AP}$.

In the above definition, the meaning of transition between two state can be interpreted in two different ways, called *jump semantics* and *continuous semantics*. For a given transition (s, [n, m], s') the mentioned semantics are interpreted as the following.

Jump Semantics using this semantics, moving from state s to s' takes an integer time $d \in [n, m]$. Hence,

if the system is in state s at time t, then it is in state s' at time t+d and there is no position for times $t+1, t+2, \cdots, t+d-1$ (Figure 3(b). The idea of this semantics is the same as the semantics of Timed Transition Graph [6]

Continuous Semantics using this semantics, the system waits for d-1 units of time ($d \in [n, m]$) in state s before performing action act (Figure 3(c). The idea of this semantics is the same as the semantics of timed automata of Alur [3] and the semantics of Timed Rebeca as described in Section 2.

There is no bisimulation equivalence relation between these semantics as property $A(EG(s_3) \ U_{\leq 5} \ (s_3 \lor s_2))$ satisfies for jump semantics but not for continuous semantics.

Using DTG, there is a polynomial-time model checking algorithm for TCTL properties; however, model checking of TLTL or TCLT* properties remains PSPACE-complete. The time complexity of model checking against TCTL formula Φ for jump semantics is $O(|S|^2 \cdot |\Phi|)$ and for continuous semantics is $O(|S|^3 \cdot |\Phi|^2)$ [14].

Timed CTL (TCTL) is a real-time variant of CTL aimed to express properties of timed systems. In TCTL, the until modality is equipped with a time constraint such that the TCTL formula $\Phi U^{\rho} \Psi$ holds for state s if and only if Ψ holds in state s' while Φ holds in all states from s to s' and time difference between s and s' satisfies condition ρ . Note that, in TCTL there is no EX or AX, as there is no non-timed next operator in timed systems.

In the following, its interpretation for DTGs is presented [14].

Definition 2 (Syntax of TCTL). *Any TCTL formula is formed according to the following grammar:*

$$\Phi ::= p \mid \neg \Phi \mid \Phi_1 \land \Phi_2 \mid \exists \varphi \mid \forall \varphi$$

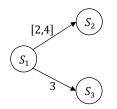
where p is an atomic proposition and φ is a path formula. A path formula in TCTL is formed according the the following grammar:

$$\varphi ::= \Phi_1 \operatorname{U}^{\sim c} \Phi_2$$

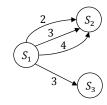
where c is a natural number and $\sim \in \{<, \leq, =, \geq, >\}$.

Definition 3 (Semantics of TCTL). The following clauses show that when a given TCTL formula Φ holds for state s of $DTG = (S, s_0, Act, \rightarrow, AP, L)$. Here, we assumed that $Path(DTG, s_0)$ represents a set of timed path of DTG from the state s_0 in form of $\pi \in Path(DTG, s_0) \land \pi = s_0 \stackrel{d_0}{\rightarrow} s_1 \stackrel{d_1}{\rightarrow} \cdots$.

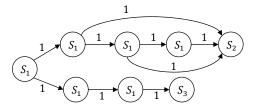
- $s \models p \Leftrightarrow p \in L(s)$
- $s \models \neg \Phi \Leftrightarrow not \ s \models \Phi$
- $s \models \Phi_1 \land \Phi_2 \Leftrightarrow (s \models \Phi_1) \land (s \models \Phi_2)$



(a) A DTG with three states



(b) Behavior of the DTG assuming the jump semantics



(c) Behavior of the DTG assuming the continuous semantics

Figure 3. An intuitive representation of jump and continuous semantics (it shows continuous-early semantics as non-determinism is resolved immediately in the first s_1) [14].

- $s \models \exists \Phi_1 \mathbf{U}^{\sim c} \Phi_2 \Leftrightarrow \exists \pi \in Path(DTG, s) \land \exists n \ge 0 \cdot (s_n \models \Phi_2 \land \sum_{i \in [0,n)} d_i \text{ satisfies condition } \sim c \land (\forall 0 \le j < n \cdot s_j \models \Phi_1)$
- $s \models \forall \Phi_1 \mathbf{U}^{\sim c} \Phi_2 \Leftrightarrow \forall \pi \in Path(DTG, s) \land \exists n \geq 0 \cdot (s_n \models \Phi_2 \land \sum_{i \in [0,n)} d_i \text{ satisfies condition } \sim c \land (\forall 0 \leq j < n \cdot s_j \models \Phi_1)$

In the following we introduce the model checking algorithm of DTGs against $TCTL_{\leq,\geq}$ properties according to [14]. The modified version of this algorithm is used for model checking of Timed Rebeca models.

Let $DTG_{\mathcal{M}} = (S, s_0, Act, \rightarrow, AP, L)$ be a DTG. The extended version of standard CTL model checking algorithm is used to support $\exists \Phi_1 \mathbf{U}^{\sim c} \Phi_2$ and $\forall \Phi_1 \mathbf{U}^{\sim c} \Phi_2$ subformulas. The following two cases show that how the extension works for timed subformula $\xi = \exists \Phi_1 \mathbf{U}^{\sim c} \Phi_2$.

- $\xi = \exists \Phi_1 \mathbf{U}^{\leq \mathbf{c}} \Phi_2$: Assume that $DTG_{\mathcal{M}}$ is reduced to subgraph $DTG_{\mathcal{M}}^{sub} = (S', s'_0, Act, \rightarrow', AP', L')$ where only states satisfying $\exists \Phi_1 \mathbf{U} \Phi_2$ are kept. In addition, the value of lower bound of duration intervals are assumed as the weight of each transition of $DTG_{\mathcal{M}}^{sub}$. This way, any state $s \in S'$ is in $s \models \xi$ relation iff running $single\ source\ shortest\ path\ algorithm\ from\ state\ <math>s \in S'$ results in finding a path from s to s' where $s' \models \Phi_2$ and the weight of the path is not bigger than c.
- $\xi = \exists \Phi_1 \mathbf{U}^{\geq c} \Phi_2$: In this case, we assumed that we have $DTG_{\mathcal{M}}^{sub}$ the same as the case one. Here $s \in S'$ is in $s \models \xi$ relation iff one of the following condition holds.
 - there is a longest acyclic path from s to a state which satisfies Φ₂
 - there is a path with cycle inside path from s to a state which satisfies Φ₂

Both of these cases can be checked in polynomial time. Formulas in form of $\forall \Phi_1 \mathbf{U}^{-c} \Phi_2$ can be transformed to their equivalent formulas with $\exists \mathbf{U}^{-c}$ operator. Therefore, the above cases can be used to verify them.

4. Zeno-Freedom and State Space Reduction

To enable efficient TCTL model checking, we must apply a reduction technique presented in this section named "folding instantaneous transitions". Also, successful application of this technique, as well as correct analysis of properties, require the constructed state space to be Zeno-free (i.e., there is no execution path along which infinitely many actions are performed during a limited amount of time) [4]. Therefore, prior to reduction, the state space must be analyzed to be Zeno-free. We will show that the reduction technique can be applied during Zeno-freedom analysis of the state space.

4.1 Zeno-Free Timed Rebeca Models

As the model of time in Timed Rebeca is discrete, the execution of infinite number of message server in zero time is the only situation resulting in Zeno behavior. In the other word, execution of infinite number of message server which make progress in time does not converge to a limited number, as the minimum valid progress of time in Time Rebeca is by one unit. Therefore, Zeno behavior happens if and only if there is a cycle of message server invocation among different actors without progress of time. Therefore, if there is a cycle in the state space of Timed Rebeca model which does not have any progress-of-time state, the model exhibits Zeno behavior. This can be detected by a depthfirst-search (DFS) algorithm in $O(|S|^2)$, as shown in Algorithm 1. In this algorithm we assume each state has an associated boolean variable indicating whether the state in search stack, called *recStack*. In addition, as mentioned in the semantics of Timed Rebeca, the function $now(\cdot)$ returns the time of its given state.

In line 2 of Algorithm 1, the statement *forall* traverses all the transitions of the state space. As the processing time of each transition is constant, the order of the algorithm is $O(|S|^2)$.

Algorithm 1: *ZenoFree*(*s*) analyzes the model for Zeno-freedom.

```
Input: State s of a timed transition system T
   Output: The part of T reachable from s is
              Zeno-free or not
 1 visited \leftarrow \emptyset
 2 forall the state s' \in Successors(s) do
       if s' \notin visited then
 3
 4
            visited \leftarrow visited \cup \{s'\}
            recStack(s') \leftarrow true
 5
            if ZenoFree(s') = false then
 6
                return false
 7
            recStack(s') \leftarrow false
 8
            if recStack(s') = true \land now(s') = now(s) then
10
11
                return false
12 return true
```

4.2 Folding Instantaneous Transitions

Folding instantaneous transitions is a reduction technique that eliminates instantaneous transitions from the state space. Applying this reduction technique results in a transition system (FTS) which has only progress-of-time states. The main idea behind FTS is the fact that in timed actor systems with continuous semantics the residual time in states with instantaneous transitions are zero. Therefore, if we are looking for correctness of properties which are defined by state propositions (not action propositions) only the progress-oftime states must be considered. It means that the environment observes the value of state variables in the state before starting the first instantaneous transition and the state after the last instantaneous transition. Note that, although folding instantaneous transition works for the majority of timed actor models and properties, it does not work if the modeler wants to check the validity of a property in all states including reachable states with no residual time (transient states).

At this point, we use folding instantaneous transitions reduction for TTS of Timed Rebeca models. In a TTS, taking-event and internal transitions are instantaneous and the sequences of taking-event and internal transitions are surrounded by progress-of-time transitions (it is assumed that the system does not have Zeno behavior). Figure 4 illustrates a FTS (in the right side) corresponding to the timed transition system (in the left side) of a Timed Rebeca model. In the figure, the dotted states are initial and the states with thick borders are progress-of-time states.

For a formal definition of FTS of Timed Rebeca models, at the first step, we need to define a function which finds the nearest progress-of-time states from a given state $s \in S$, denoted by npts(s). All the states of npts(s) are progress-of-time states and there is no progress-of-time state between members of npts(s) and s.

DEFINITION 4 (Nearest Progress-of-Time States). For a given timed transition system $TTS_{\mathcal{M}} = (S, s_0, Act, \rightarrow AP, L)$ and state $s \in S$, a state s' is in npts(s) if and only if $s' \in S$, s' is a progress-of-time state and there is a path $\pi = s, s_1, s_2, \cdots, s_n, s'$ where none of s_1, s_2, \cdots, s_n are progress-of-time state.

Using the definition of *npts*, the FTS of a Timed Rebeca model is defined based on the TTS of that model as the following.

DEFINITION 5 (Folded Timed Transition System). For a given timed transition system $TTS_M = (S, s_0, Act, \rightarrow AP, L)$, the corresponding folded timed transition system is defined as the tuple $FTS(TTS_M) = (S', s'_0, Act', \hookrightarrow AP', L')$, where:

- $S' \subseteq S$, $s'_0 = s_0$, AP' = AP, and L' = L
- All the members of S' are progress-of-time states except the initial state.
- For two states $s'_1, s'_2 \in S'$, there is $(s'_1, act', s'_2) \in \hookrightarrow$ if and only if $s'_2 \in npts(s'_1)$. The value of act' is the same as the outgoing progress-of-time transition of s'_1 . In the case of $s'_1 = s'_0$, act' is set to a progress-of-time transition with duration zero.

To create the FTS of a given TTS, for every state of the model, the set of the nearest progress-of-time states must be computed. This can be done with a breadth-first-search (BFS) algorithm in time $O(|S|^2)$.

In this work, we combined checking for Zeno behavior (DFS-based algorithm) and creating FTS (BFS-based algorithm) to decrease the overhead of creating FTS. This is done by doing a Bounded-DFS search from each progress-of-times state to its nearest progress-of-time states level by level as shown in Algorithm 2 and Algorithm 3. This way, Bounded-DFS starts from initial state s_0 to the states of $npts(s_0)$. Then it continues from all the states of $npts(s_0)$ to their next progress-of-time states. Using this combination, the following properties hold.

- If DFS detects a cycle, there as Zeno behavior in the model as there is no progress of time among states between two consequent progress-of-time states.
- For each progress-of-time state *s*, when the DFS reaches one of the states of *npts*(*s*), it added as the next child of *s* in FTS.

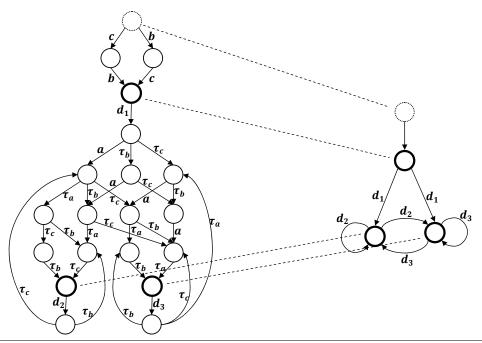


Figure 4. Example of how folding instantaneous transitions reduction works

LEMMA 1. The FTS of a given TTS can be created by an algorithm with time complexity of $O(|S|^2)$ where n is the number of the states of TTS.

PROOF 1. Each progress-of-time state is explored once by while loop in line 9 of Algorithm 3 and the other states and their corresponding transitions are explored by DFS in Algorithm 2. This way, all the transitions of the state space are explored once by one of Algorithm 2 or the loop of Algorithm 3, which results in time complexity of $O(|S|^2)$ for Algorithm 3.

5. TCTL Model Checking of Timed Rebeca

As mentioned before, the model checking algorithms of this paper works for FTS of Timed Rebeca models. We model check $TCTL_{\leq,\geq}$ properties using the algorithms of [14]. To this aim, we prove that FTS of a Timed Rebeca model is a DTG. Therefore, we can use polynomial-time algorithms for model checking of Timed Rebeca models against $TCTL_{\leq,\geq}$. Then, we show that the approach of [16] can be used to have an efficient algorithm for model checking of $TCTL_{=}$ properties in FTS. Finally, we discuss that using FTS, the model checking algorithm of Timed Rebeca models against TCTL property Φ reduced to an $O(|S|^2 \cdot |\Phi|)$ problem for a wide range of TCTL properties.

5.1 Model Checking for TCTL_{≤,≥} Properties

A general overview of the model checking algorithm for DTGs against $TCTL_{\leq,\geq}$ properties is presented in

Section 3. We can use the proposed algorithm for model checking of Timed Rebeca models because of the fact that FTSs of Timed Rebeca models are DTG.

LEMMA 2. The FTS of a Timed Rebeca model is a DTG.

PROOF 2. For a given Timed Rebeca model \mathcal{M} , its corresponding FTS is defined as FTS_{\mathcal{M}} = $(S', s'_0, Act', \hookrightarrow, AP', L')$. The only difference between a DTG and a FTS is in the semantics of their transition relations. This way, FTS_{\mathcal{M}} is a DTG which is identified by tuple $(S', s'_0, \rightarrow, AP', L')$ where $(s'_1, \rho, s'_2) \in \rightarrow$ if and only if $(s'_1, act', s'_2) \in \hookrightarrow$ and $\rho = act'$ is an integer number.

This way, we use the polynomial-time algorithm of [14] for model checking of Timed Rebeca models against $TCTL_{\leq,\geq}$ properties.

COROLLARY 1. There is an $O(|S|^2 \cdot |\Phi|)$ algorithm for model checking of Timed Rebeca models against $TCTL_{\leq,\geq}$ properties.

5.2 Model Checking for TCTL₌ Properties

As known in graph theory, there is no polynomial algorithm for finding exact path length (EPL) between two nodes of a graph and finding EPL is NP-Hard (using reduction from finding the EPL between two states to subset-sum problem [10]). Using the same approach, the authors in [14] showed that the problem of model checking for exact time condition is a NP-Hard problem. Therefore, there is no polynomial-time algorithm for model checking of TCTL; however, its

Algorithm 2: BoundedZenoCheck(s) makes sure that there is no cycle among reachable states from s to npts(s). Also sets the nearest progress-of-time states of all the reachable states from s to npts(s).

```
Input: State s of a timed transition system
   Output: The bounded reachable part of the
              transition system is Zeno-free or not
 1 visited \leftarrow \emptyset
 2 forall the state s' \in Successors(s) do
       if s' \notin visited then
3
            visited \leftarrow visited \cup \{s'\}
 4
            if s' is progress-of-time then
 5
                //DFS has reached one of its boundaries
 6
                npts(s) \leftarrow npts(s) \cup \{s'\}
            else
 7
                if now(s) = now(s') then
 8
                    recStack(s') \leftarrow true
 9
                    childsNPTS \leftarrow
10
                    BoundedZenoCheck(s')
                    recStack(s') \leftarrow false
                    if childsNPTS = \emptyset then
11
                        return Ø
12
                    else
13
                        npts(s) \leftarrow npts(s) \cup childsNPTS
14
                else
15
                    //Back-edge is detected
16
                    npts(s) \leftarrow npts(s) \cup npts(s')
       else
17
            if recStack(s') = true then
18
                //There is cycle which shows Zeno
19
                behavior return Ø
20 return npts(s)
```

 $TCTL_{\leq,\geq}$ subset can be model checked in polynomial-time.

But, as discussed in [16] there is a pseudo-polynomial algorithm for finding the EPL between two nodes of weighted graphs. The order of the algorithm is $O(W^2n^3 + |k| \min{(|k|, W)})$

 n^2), where n is the number of nodes, W is the biggest absolute value of any edge weight, and k is the target weight. The algorithm works in the following two phases.

• **Preprocessing:** In this phase, graphs are processed with a relaxation algorithm. As a result, the weights edges of different paths are set to values with the same signs. Note that, the proposed algorithm works for graphs with positive, negative, and zero

Algorithm 3: $FTS(TTS_M)$ creates the corresponding FTS of a given TTS or returns \emptyset in the case of Zeno behavior in the model.

```
Input: Timed transition system
              TTS_{\mathcal{M}} = (S, s_0, Act, \rightarrow, AP, L)
    Output: Folded timed transition system of \mathcal{M}
 1 S' \leftarrow \{s_0\}
 2 \ Act' \leftarrow \emptyset
 3 \hookrightarrow \leftarrow \emptyset
 AP' \leftarrow AP
 5 L' \leftarrow L
 6 openBorderStates ← \{s_0\}
 7 nextLevelStates ← ∅
 8 repeat
         while openBorderStates \neq \emptyset do
 9
              remove s from openBorderStates
10
              NPTS \leftarrow BoundedZenoCheck(s)
11
              if NPTS = \emptyset then
12
13
                   return Ø
              else
14
                   nextLevelStates \leftarrow
15
                   nextLevelStates \cup NPTS
                   S' \leftarrow S' \cup NPTS
16
                   foreach s' \in NPTS do
17
                        \hookrightarrow \leftarrow \hookrightarrow \cup \{(s, act', s')\}
18
                        Act' \leftarrow Act' \cup \{act'\}
19
         openBorderStates \leftarrow nextLevelStates
20
         nextLevelStates \leftarrow \emptyset
21
22 until openBorderStates \neq \emptyset
23 return (S', s_0, Act', \hookrightarrow, AP, L)
```

weighted edges. The complexity of this phase is $O(W^2n^3)$.

• **Finding-Path:** At the second phase, the EPL between two nodes is found in the relaxed graph. The complexity of this phase is $O(|k| \min(|k|, W)n^2)$.

In case of finding the EPL in FTS of Timed Rebeca models, W is the biggest time duration in the FTS. Hence, based on the semantics of Timed Rebeca, the value of W is limited to the maximum value which is used as the parameter of delay and after. The value of k is the same as the time quantifier of the given TCTL= formula (e.g. for TCTL= formula $\exists \Phi_1 U^{=5}\Phi_2 k$ equals to five). Finding EPL is a polynomial-time algorithm if W and k have upper bound constant values. There is no limitation on the value of W as it can be dynamically set by timed statements of Timed Rebeca. However, for wide range of TCTL properties, the time quantifier of TCTL= formulas are small constant values (in comparison to the size of the transition system). Based

on this fact, there is a polynomial time model checking algorithm for Timed Rebeca models against TCTL= formulas with small constant time quantifiers as we will show in the following lemma.

Lemma 3. There is an $O(|S|^2 \cdot |\Phi|)$ algorithm for model checking of Timed Rebeca models against $TCTL_{=}$ properties with small constant time quantifiers.

PROOF 3. As the reduced FTS of Timed Rebeca models has only progress-of-time transitions, the weight of all the transitions are positive natural numbers and there is no need for relaxation algorithm with cost of $O(W^2|S|^3)$. Therefore, the complexity of the model checking algorithm is reduced to $O(|k| \min(|k|, W) |S|^2)$.

On the other hand, the time quantifiers assumed to be small constant integer values. Therefore, the algorithm looks for exact path between two states with constant value. Hence, the value of k is constant in its corresponding finding EPL problem. Having constant value for k, the value of $\min(|k|, W)$ is at most k. As a result, the time complexity of finding exact path length in the state space is reduced from $O(|k|\min(|k|, W)|S|^2)$ to $O(|k|^2 \cdot |S|^2) = O(|S|^2)$ for each until quantifier in form of \mathbf{U}^{-c} . Therefore, for a given $TCTL_{=}$ formula Φ the time complexity is at most $O(|S|^2 \cdot |\Phi|)$. \square

Theorem 1. Model checking of Timed Rebeca models against TCTL properties with small constant time quantifiers is an $O(|S|^2 \cdot |\Phi|)$ problem.

Proof 4. This follows directly from Lemma 1, Corollary 1, and Lemma 3.

6. Experimental Results

We provided five different case studies in different sizes to illustrate how efficiently the reduction technique works. The host computer of model checking toolset was a desktop computer with 1 CPU (2 cores) and 8GB of RAM storage, running Mavericks OS X 10.9.4. The selected case studies are *Ticket Service*, simplified version of 802.11 Wireless Protocol, Wireless Sensor and Actuator Networks (WSAN), simplified version of Scheduler of Hadoop, and model of NoC system with 64 cores. The Timed Rebeca code of the case studies and the model checking toolset are accessible from Rebeca homepage [1].

Details of *Ticket Service* case study is explained in Section 2. Catching the deadline of issuing the ticket is the main property of this model. We created different sizes of ticket service model by varying the number of customers, which results in three to ten rebecs in the model. In case of simplified version of 802.11 Wireless Protocol, we modeled three wireless nodes which are communicating via a medium. The medium sets random back-off time when more than one node starts to send data, to resolve data collision in the medium. Deadlock avoid-

ance is the main property of this model. In the third case study, a WSAN is modeled as a collection of actors for sensing, radio communication, data processing, and actuation. In WSAN applications, scheduling challenge is difficult as the wireless sensor platforms —which typically use event-driven operating systems— do not provide real-time scheduling guarantees. Deadline hit is verified as the main property of this model. As the forth case study, we modeled a simplified version of the behavior of MapReduce of Hadoop system, called YARN. We modeled one client which submits jobs to YARN resource manager. The resource manager distributes the submitted job among application masters and application masters split the job into some tasks and distribute tasks among some nodes. This model has 32 rebecs and verified to ensure that all the jobs are services before their deadlines. Finally, we used model of the traffic of packets in NoC systems. This model was published in [18] and we used one of its versions with mesh of 8x8 cores.

Table 1 shows the results of model checking of the four case studies. As shown in the table, the state space size of the FTS is at least two times smaller than the TTS in all the case studies. However, avoiding interleaving of concurrent instantaneous actions in 8x8 *NoC* results in up to 92% reduction in the state space size.

7. Conclusion

In this paper we proposed a new reduction technique, folding instantaneous transitions, which significantly reduces the state space of timed actor models. Beside reducing the size of the state space, applying the reduction technique enables efficient TCTL model checking of the models. Formerly, we had to translate timed actor models to Real-Time Maude for TCTL model checking. Using the work of this paper, we apply model checking technique on a reduced state space which results in supporting bigger transition system. In addition, the work of this paper outperforms time consumption of TCTL model checking in comparison to using Real-Time Maude.

Experimental evidence supports our theoretical observation that the reduction technique results in smaller state space in general. In case of models with many concurrently executing actors, the reduced state space is up to 92% smaller than its original timed transition system. Therefore, we can efficiently model check more complicated models against complete TCTL properties under certain conditions. In addition, our technique and the proofs are applicable for model checking of any discrete time real-time model with continuous semantics against TCTL properties with propositions on the values of state variables.

Problem	Size	State Space Size	Reduced State Space Size	Percentage of Reduction
	2 customers	77	10	87%
	3 customers	360	39	89%
	4 customers	1825	184	90%
Ticket Service	5 customers	10708	1045	90%
	6 customers	73461	6996	90%
	7 customers	581962	54019	91%
WSAN	-	1920	818	57%
Yarn	-	533	172	68%
8x8 NoC	-	74192	6068	92%

Table 1. The size of state spaces in different case studies.

Acknowledgments

The work on this paper has been partially supported by the project "Timed Asynchronous Reactive Objects in Distributed Systems: TARO" (nr. 110020021) of the Icelandic Research Fund.

References

- [1] Rebeca Home Page. http://www.rebeca-lang.org.
- [2] L. Aceto and F. Laroussinie. Is your model checker on time? on the complexity of model checking for timed modal logics. *Journal of Logic and Algebraic Programming*, 52-53:7–51, 2002.
- [3] R. Alur and D. L. Dill. A Theory of Timed Automata. *Theoretical Computer Science*, 126(2):183–235, 1994.
- [4] C. Baier and J.-P. Katoen. *Principles of Model Checking*. MIT Press, 2008. ISBN 978-0-262-02649-9.
- [5] J. Bengtsson, K. G. Larsen, F. Larsson, P. Pettersson, and W. Yi. UPPAAL - a Tool Suite for Automatic Verification of Real-Time Systems. In R. Alur, T. A. Henzinger, and E. D. Sontag, editors, *Hybrid Systems*, volume 1066 of *Lecture Notes in Computer Science*, pages 232–243. Springer, 1995. ISBN 3-540-61155-X.
- [6] S. V. Campos and E. M. Clarke. Theories and experiences for real-time system development. chapter Real-time Symbolic Model Checking for Discrete Time Models, pages 129–145. World Scientific Publishing Co., Inc., River Edge, NJ, USA, 1994. ISBN 981-02-1923-7. URL http://dl.acm.org/citation.cfm?id=207907.207912.
- [7] S. V. A. Campos, E. M. Clarke, W. R. Marrero, M. Minea, and H. Hiraishi. Computing quantitative characteristics of finite-state real-time systems. In RTSS, pages 266–270. IEEE Computer Society, 1994. ISBN 0-8186-6600-5.
- [8] F. S. de Boer, M. M. Jaghoori, C. Laneve, and G. Zavattaro. Decidability problems for actor systems. In M. Koutny and I. Ulidowski, editors, CONCUR, volume 7454 of Lecture Notes in Computer Science, pages 562–577. Springer, 2012. ISBN 978-3-642-32939-5.

- [9] E. A. Emerson, A. K. Mok, A. P. Sistla, and J. Srinivasan. Quantitative temporal reasoning. volume 4, pages 331– 352, 1992.
- [10] M. R. Garey and D. S. Johnson. Computers and Intractability: A Guide to the Theory of NP-Completeness. W. H. Freeman, 1979. ISBN 0-7167-1044-7.
- [11] M. Geilen, S. Tripakis, and M. Wiggers. The earlier the better: a theory of timed actor interfaces. In M. Caccamo, E. Frazzoli, and R. Grosu, editors, *HSCC*, pages 23–32. ACM, 2011. ISBN 978-1-4503-0629-4.
- [12] E. Khamespanah, Z. Sabahi-Kaviani, R. Khosravi, M. Sirjani, and M.-J. Izadi. Timed-rebeca schedulability and deadlock-freedom analysis using floating-time transition system. In G. A. Agha, R. H. Bordini, A. Marron, and A. Ricci, editors, *AGERE!@SPLASH*, pages 23–34. ACM, 2012. ISBN 978-1-4503-1630-9.
- [13] F. Laroussinie, P. Schnoebelen, and M. Turuani. On the expressivity and complexity of quantitative branchingtime temporal logics. *Theoretical Computer Science*, 297 (1-3):297–315, 2003.
- [14] F. Laroussinie, N. Markey, and P. Schnoebelen. Efficient timed model checking for discrete-time systems. *Theo*retical Computer Science, 353(1-3):249–271, 2006.
- [15] B. Magnusson. Simulation-Based Analysis of Timed Rebeca Using TeProp and SQL. Master's thesis, Reykjavk University, School of Computer Science, Iceland, 2012. http://rebeca.cs.ru.is/files/MasterThesisBrynjarMagnu sson2012.pdf.
- [16] M. Nykänen and E. Ukkonen. The exact path length problem. *J. Algorithms*, 42(1):41–53, 2002.
- [17] Z. Sabahi-Kaviani, R. Khosravi, M. Sirjani, P. C. Ölveczky, and E. Khamespanah. Formal semantics and analysis of timed rebeca in real-time maude. In C. Artho and P. C. Ölveczky, editors, FTSCS, volume 419 of Communications in Computer and Information Science, pages 178– 194. Springer, 2013. ISBN 978-3-319-05415-5.
- [18] Z. Sharifi, M. Mosaffa, S. Mohammadi, and M. Sirjani. Functional and performance analysis of network-onchips using actor-based modeling and formal verification. ECEASST, 66, 2013.

- [19] M. Sirjani and M. M. Jaghoori. Ten Years of Analyzing Actors: Rebeca Experience. In G. Agha, O. Danvy, and J. Meseguer, editors, *Formal Modeling: Actors, Open Systems, Biological Systems*, volume 7000 of *Lecture Notes in Computer Science*, pages 20–56. Springer, 2011. ISBN 978-3-642-24932-7.
- [20] M. Sirjani, A. Movaghar, A. Shali, and F. S. de Boer. Modeling and Verification of Reactive Systems using Rebeca. *Fundam. Inform.*, 63(4):385–410, 2004.